

Daily Derivatives & Market Report

	CONTENTS
Page No.	Particulars
2	Market Summary
3	Nifty Futures – Derivatives Snap
4	Bank Nifty Futures – Derivatives Snap
5	Activity in Nifty Options
6	What do Nifty Technical suggest
7	Derivative Analysis
8	Disclaimer

Index Trend Analysis

Pivot(Daily)	Close	S 2	S 1	Pivot	R1	R2	Daily	Weekly	Monthly
Nifty	11157	11044	11100	11194	11250	11343	Sell	Neutral	Buy
Sensex	37115	36729	36922	37241	37434	37753	Sell	Neutral	Buy
Nifty Futures	11177	11068	11123	11211	11266	11354	Sell	Neutral	Buy
Bank Nifty	28616	28290	28453	28718	28881	29146	Sell	Neutral	Buy
CNX IT	15777	15653	15715	15806	15868	15958	Neutral	Neutral	Buy
CNX Midcap	16624	16438	16531	16683	16776	16928	Sell	Sell	Neutral
CNX Small Cap	6069	5981	6025	6104	6148	6227	Sell	Sell	Neutral



Market Summary

Domestic Indices	Close	Points	% Chg
SENSEX	37114.9	-203.7	-0.6
NIFTY	11157.0	-65.1	-0.6
MIDCAP	14117.4	-95.2	-0.7
SMLCAP	13781.7	-61.9	-0.5
BSEFMC	11341.9	11.4	0.1
AUTO	17712.8	-234.0	-1.3
POWER	1838.1	-29.1	-1.6
REALTY	1929.7	4.6	0.2
BSE IT	15347.1	18.7	0.1
BANKEX	31951.7	-283.2	-0.9
OILGAS	14359.1	-68.9	-0.5
METAL	10341.3	-219.1	-2.1

Currency Futures	Close	Pre. Pts	% Chg
29-May-19 EUR-INR	78.98	79.42	-0.55
29-May-19 USD-INR	70.45	70.59	-0.19
29-May-19 GBP-INR	91.00	91.45	-0.49
29-May-19 JPY-INR	64.41	64.39	0.03

Advance/ Decline	Adv	Dec	Un Ch.
NSE	655	1156	92
BSE	983	1583	177

FII/DII Capital Mkt*	Buy	Sell	Net
FII	4276	5418	(1142)
DII	3675	3003	672

*NOTE: - FII AND DII data figure is provisional

Market Commentary

After a sigh of relief in the previous trading session, Indian equity benchmarks again bled on Wednesday, with Sensex and Nifty closing lower by losses of over half a percent each. After a firm start, key indices remained positive for the most part of the day, aided by rating agency Crisil's latest report stating that recovery of stressed assets through Insolvency and Bankruptcy Code (IBC) doubled to Rs 70,000 crore in 2018-19, as against Rs 35,000 crore recovered using other resolution mechanism including Debt Recovery Tribunal (DRT), Securitisation and Reconstruction of Financial Assets (Sarfaesi), Enforcement of Securities Interest Act, and Lok Adalat. The street took encouragement with a private report that the Indian private equity (PE) market remained a hotbed for deal making in 2018 with investments across 793 deals at \$26.3 billion, which was the second highest in the last decade in terms of total investment value.

However, the markets turned volatile during late afternoon session, mirroring weak European markets. Markets witnessed heavy selling in last leg of trade which dragged both the major indices near intraday lows, as domestic sentiments got hampered with a private report stating that venture investments in the country declined marginally to \$26.3 billion in 2018, even though there was a surge in number of deals announced. Investments by venture capital and private equity funds in the country declined in 2018 from \$26.8 billion in the previous year. Besides, market participants also got cautious, after domestic rating agency India Ratings said that a fall in recoveries due to weak property markets in metros, coupled with rising delinquencies has led to weakening of the loans against property (LAP) segment for financiers.

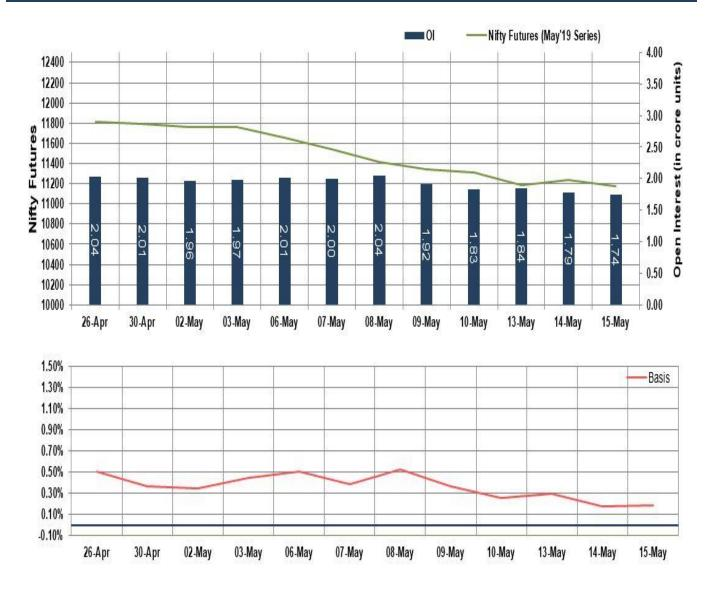
Market Turnover & FII Derivative Data

Market TO	Current	Previous	Net%
BSE CASH	2578	2372	9
NSE CASH	31917	34977	(9)
NSE FO	1253355	1068438	17

FII Derivatives	Buy	Sell	Net
Ind. Futures	3766	3490	276
Ind. Options	271015	272913	(1897)
Stk. Futures	13426	13114	312
Stk. Options	4275	4623	(348)

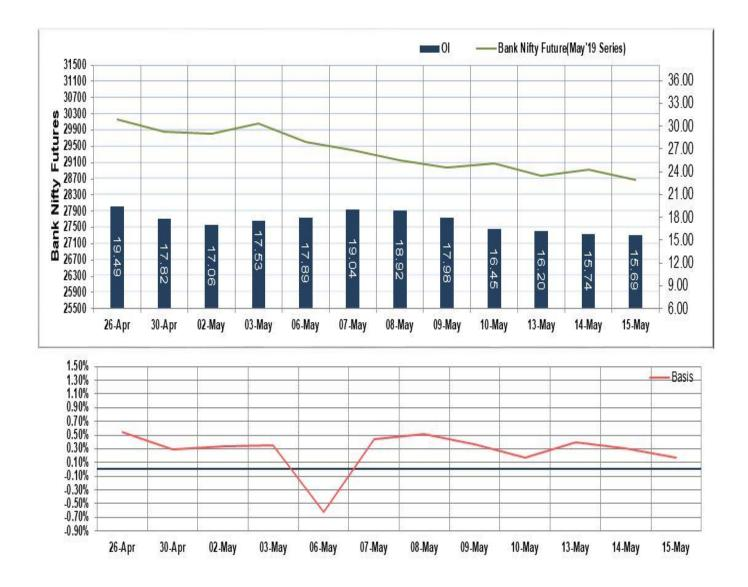


Nifty Futures



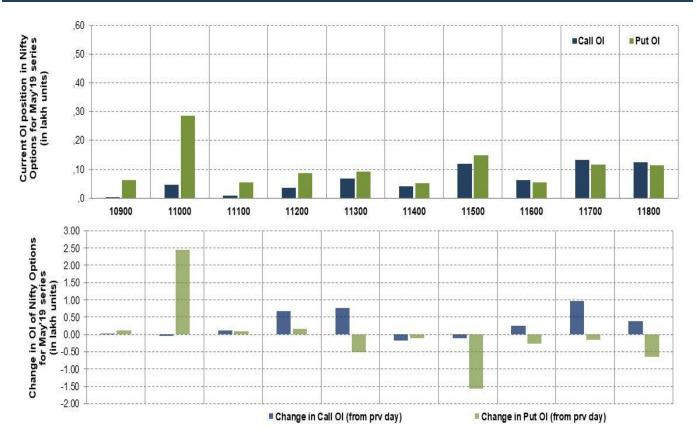


Bank Nifty Futures





Nifty Options



Note – Change in OI of Nifty Options refers to change from previous trading day Source-NSE, SIHL Derivatives Research (Institutional Equities)

- → Among Nifty calls 11,700 SP from the May month expiry was the most active call with an addition of 0.09 million in open interest.
- → Among Nifty puts, 11,000 SP from the May month expiry was the most active put with an addition of 0.24 million open interests.
- → The maximum OI outstanding for Calls was at 11,700 SP (1.34mn) and that for Puts was at 11,000 SP (2.90mn)



Nifty Technical & Indices Levels



Nifty Cash prices have settled at 11157.00 down by 0.58 percent from the previous close. On the upper side it has resistance of 11200 and 11250 levels, while lower side it has support of 11100 and 11150 levels. Intraday traders should be cautious and take position accordingly.



Fresh Longs Open Interest Price							
Scrip	Prev. OI	Cur. Ol	% Chg. Ol	LTP	Price % Chg		
SRF	5,82,750	8,16,250	40.07	2755.00	6.50		
JUBLFOOD	32,49,500	36,59,500	12.62	1245.70	3.20		
IBULHSGFIN	1,62,89,000	1,71,70,500	5.41	707.00	1.01		
INDIGO	25,70,400	26,97,600	4.95	1613.85	2.77		
Short-Covering + Open Interest*	Price	·					
Scrip	Prev. OI	Cur. Ol	% Chg. Ol	LTP	Price % Chg		
NHPC	1,55,79,000	1,47,96,000	-5.03	22.40	0.90		
JUSTDIAL	21,71,400	20,21,600	-6.90	573.55	1.70		
APOLLOHOSP	9,33,000	8,65,500	-7.23	1156.80	0.71		
ITC	4,61,73,600	4,27,92,000	-7.32	292.10	0.71		
Fresh Shorts↑Open Interest↓ P	Fresh Shorts↑Open Interest↓ Price						
Scrip	Prev. OI	Cur. OI	% Chg. Ol	LTP	Price % Chg		
DCBBANK	42,57,000	50,67,000	19.03	213.30	-1.04		
UNIONBANK	2,90,43,000	3,23,12,000	11.26	71.30	-9.97		
INFIBEAM	1,07,32,000	1,18,56,000	10.47	41.95	-1.87		
GAIL	1,05,07,980	1,14,97,440	9.42	333.20	-3.36		
Long Unwinding + Open Interest	↓ Price						
Scrip	Prev. OI	Cur. Ol	% Chg. Ol	LTP	Price % Chg		
MCX	18,38,900	16,82,800	-8.49	815.70	-1.73		
TATAMOTORS	5,60,38,000	5,11,20,000	-8.78	169.95	-8.23		
MANAPPURAM	89,82,000	81,78,000	-8.95	120.25	-0.33		
BHARTIARTL	2,96,65,980	2,65,37,790	-10.54	331.60	-1.57		



Disclaimer:

The Information provided by SMS or in newsletter or in any document has been prepared by Shah Investor's Home Ltd (SIHL). The Information provided by SMS or in newsletter does not constitute an offer or solicitation for the purchase or sale of any financial instrument or as an official confirmation of any transaction. The information contained herein is from publicly available data or other sources believed to be reliable, but we do not represent that it is accurate or complete and it should not be relied on as such. SIHL or any of its affiliates/ group companies shall not be in any way responsible for any loss or damage that may arise to any person from any inadvertent error in the information contained in this report or SMS. This Information provided by SMS, reports or in newsletter is provided for assistance only and is not intended to be and must not alone be taken as the basis for an investment decision. The user assumes the entire risk of any use made of this information. Each recipient of this Information provided by SMS, report or in newsletter should make such investigation as it deems necessary to arrive at an independent evaluation of an investment in the securities of companies referred to in this information provided by SMS, report or in newsletter should make such investigation provided by SMS, report or in newsletter should make such investigation provided by SMS, report or in newsletter should make such investigation provided by SMS, report or in newsletter (including the merits and risks involved), and should consult his own advisors to determine the merits and risks of such investment. The investment discussed or views expressed may not be suitable for all investors. This information is strictly confidential and is being furnished to you solely for your information.

The information should not be reproduced or redistributed or passed on directly or indirectly in any form to any other person or published, copied, in whole or in part, for any purpose. The information provided by report or SMS is not directed or intended for distribution to, or use by, any person or entity who is a citizen or resident of or located in any locality, state, country or other jurisdiction, where such distribution, publication, availability or use would be contrary to law, regulation or which would subject SIHL and affiliates/ group companies to any registration or licensing requirements within such jurisdiction. The distribution provided by SMS or in newsletter in certain jurisdictions may be restricted by law, and persons in whose possession this Information provided by SMS or in newsletter comes, should inform themselves about and observe, any such restrictions. The information given or Information provided by SMS, report or in newsletter is as of the date of the issue date of report or the date on which SMS provided and there can be no assurance that future results or events will be consistent with this information. This information is subject to change without any prior notice. SIHL reserves the right to make modifications and alterations to this statement as may be required from time to time. However, SIHL is under no obligation to update or keep the information current.

Nevertheless, SIHL is committed to providing independent and transparent recommendation to its client and would be happy to provide any information in response to specific client queries. Neither SIHL nor any of its affiliates, group companies, directors, employees, agents or representatives shall be liable for any damages whether direct, indirect, special or consequential including lost revenue or lost profits that may arise from or in connection with the use of the information. Past performance is not necessarily a guide to future performance. The disclosures of interest statements incorporated in the Information provided by SMS, report or in newsletter are provided solely to enhance the transparency and should not be treated as endorsement of the views expressed in the report. The analyst for this report certifies that all of the views expressed in this report accurately reflect his or her personal views about the subject company or companies and its or their securities, and no part of his or her compensation was, is or will be, directly or indirectly related to specific recommendations or views expressed in this report.

About Us:

Shah Investor's Home Ltd (SIHL) is an ISO 9001:2008 Certified financial Services Company established in 1994 at Ahmadabad, Gujarat. Customer satisfaction is guaranteed through our diversified product portfolio, professional management and customer first attitude. SIHL was the first broking house in Gujarat with membership in National Securities Depository Ltd (NSDL) and was the first broking name providing services in NSE F&O in Ahmedabad. Today, SIHL ranks among the top most players in Gujarat in retail stock broking area with 45 branches, 350 franchisee across India and providing service to more than 1,25,000 clients.